Smart Integration of Climatic Chamber Operation (SICCO)

Senior Design Team 508

DR 4

24-Jan-18





Team Introduction



Cassie Roby

Lead Engineer



Daniel Lane

Lead Design Engineer

Danny Carlos

Design Engineer and Web Designer



Kyle Barber

Project Manager

Sara Steele

> Systems Engineer

Presented by: Sara Steele

Sponsor



Vinayak Hegde, Danfoss Turbocor Compressors Inc.

Background: Energy efficient technologies empower smart communities and industries to create healthier.

Advisor



Neda Yaghoobian, Ph.D.

Background: Computational fluid dynamics, urban microclimate, and energy efficiency.



Background



Danfoss climate chambers experience random power failures during testing and test engineers are unaware until visiting the test site. User must manually collect data with USB drive.

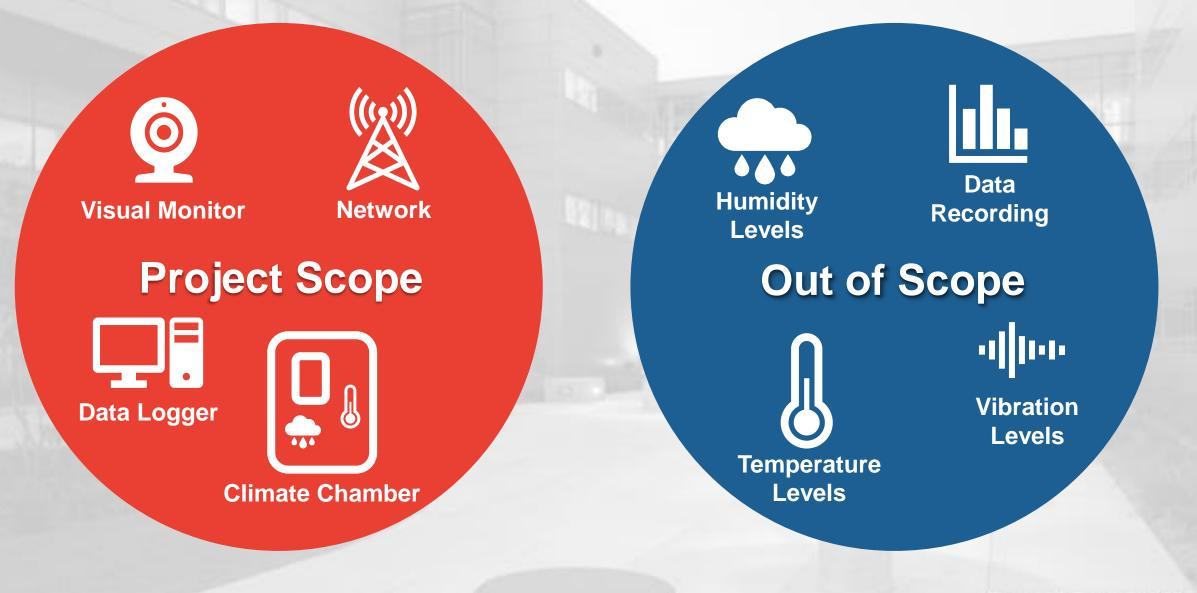
Objective



To design a smart integration network and an observation system with remote accessibility for climatic chamber tests.

Project Summary

- To connect the Danfoss climate chambers and dataloggers to the accessible network
- To design and build a small scale prototype to demonstrate the software used to view the video footage of the climate chambers
- To research a camera that will withstand the environment in the chambers or design a possible installation system



6

FAMU-FSU Engineering

 \mathbf{v}

Customer Needs

- To remotely transport data from climate chamber to user computer
- Real time visual footage monitoring and recording the test
- Prototype of laboratory floor plan including microcomputer, camera, and tablet
- Prototype is not to exceed \$4500

Smart Integration of Climate Chamber Operations

Send data to accessible network

Send climate chamber data to accessible network

Visually monitor climate chamber test

Connect data logger to network Connect climate chamber to network Save recordings to database Thermal Analysis of visual component Allow for live monitoring of test

Smart Integration of Climate Chamber Operations

Send sensor data to accessible network

Send climate chamber data to accessible network

Visually monitor climate chamber test

Send data to accessible network

Send climate chamber data to accessible network

Connect data logger to network

FAMU-FSU Engineering

Connect climate chamber to network

10

Visually monitor climate chamber test

Save recordings to database

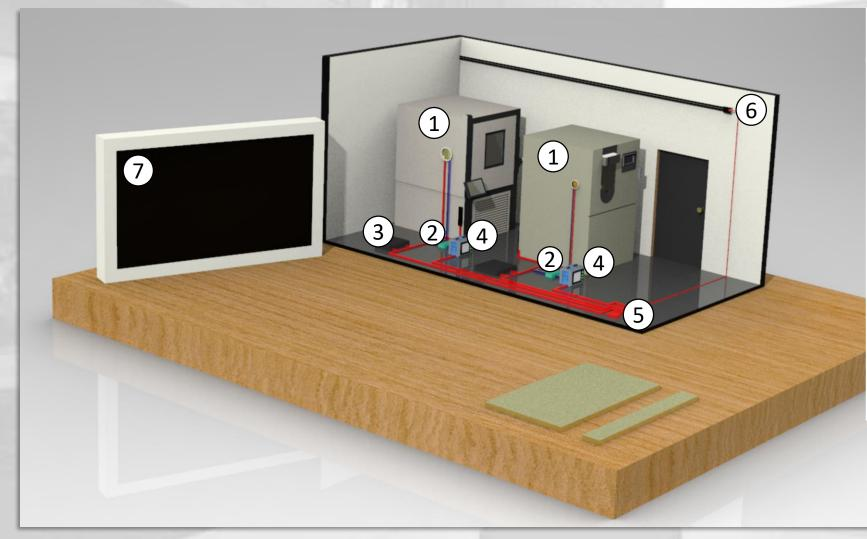
Thermal Analysis of Visual Component

Allow for live monitoring of test

Previous Work

- Created spring project plan and Gantt chart
- Created Bill of Materials for Prototype
- Bill of Materials approved by sponsor
- CAD and 3D printed prototype parts
- Researched software to run cameras
- Researched how to connect climate chambers and data loggers to servers

Prototype Design



Component

- 1 Climatic Chambers
- 2 Thermal Couples
- 3 Recording Device
- 4 Datalogger

#

- 5 Ethernet Splitter
- 6 Ethernet Connection
- 7 Table Display

Presented by: Danny Carlos

Prototype Bill of Materials

ltem	Description	Quantity	Supplier	Specifications	Total Cost	Maturity
Ply wood	Base	1	Home Depot	2 x 4 ft	\$7.53	0.0%
Wood screw	Pack of 50	1	McMaster-Carr	No. 6 1.5 in	\$11.70	0.0%
PLA filament	3D printer	1	Innovation Hub	N/A	\$0.00	0.0%
Jumper cable & bread board	40 male to male, male to female, and female to female	1	ALLEU	8.27 in, 2.13 x 0.39 x 3.27 in	\$10.99	0.0%
Raspberry PI 3	To power camera	1	Raspberry Pi	3.34 x 2.2 x 0.76 in	\$34.99	0.0%
Wood glue	For Prototype	1	Gorilla Glue	7 x 5 x 5 in.	\$3.97	0.0%
SD card	To run Raspberry PI 3	1	Amazon	32GB	\$8.99	0.0%
Camera	ABS caseing, comes with cable, USB2.0 HD	2	EBAY	30MB, 4x1.5x3 cm	\$5.47	0.0%
Power cable	1.5m 5V 2.5A For Raspberry PI 3	1	Enokay	1.5m	\$7.99	0.0%
LED lights	For light in model chamber	1	Chanzon	5mm, 3V	\$6.50	0.0%
Button	To simulate a chamber or component failure	1	Digikey	4x4 mm	\$5.85	0.0%

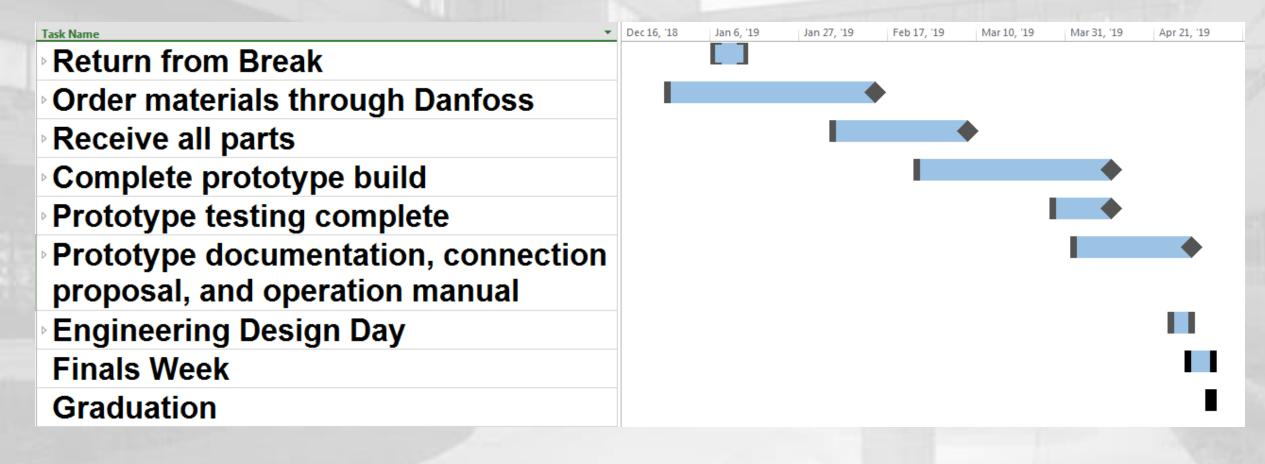
Current Work

- Continue 3D printing components
- Sand and paint 3D printed components
- Receive ordered materials from Danfoss

Moving Forward

- Code microcomputer to run visuals on prototype
- Download and configure software on the microcomputer running the monitoring system
- Build base for prototype
- Connect climate chambers and dataloggers to Danfoss' network

Moving Forward





References

Cincinnati Sub-Zero.Enviromental.(2017).Environmental Chamber Controller: User Manual. Sharonville, OH.GENTHERM

Thermotron.(2009).Environmental Chamber: Instruction Manual.Holland,MI.Thermotron

Multi-channel Data Logger LR8400, LR8401, LR8402. (n.d.). Retrieved from https://www.hioki.com/en/products/detail/?product_key=5613

Coley, P. (n.d.). Old V-Model Diagram. Retrieved October 03, 2018, from https://www.coleyconsulting.co.uk/old-v-model.htm

David McCord D1999

Questions?

David McCord D1999

				Dec 30, '18	Jan 13, '19	Jan 27, '19	Feb 10, '19	Feb 24, '19	Mar 10, '19	Mar 24, '1	
			Finish	FTS	W S T M	F T S \	W S T M	F T S	W S T N	FTS	5
Update BOM	4 days		Tue 1/15/19								
Reading Review 1	2 days	Thu 1/31/19	Fri 2/1/19								
Advisor meeting 1	2 days	Thu 1/31/19	Fri 2/1/19								
Attend STEM Day	2 days	Tue 1/15/19	Wed 1/16/19								
A Receive all parts	24 days		Thu 3/7/19						•		
Begin Spring Presentation 2	6 days	Thu 2/21/19	Thu 2/28/19								
Cut base for prototype and 3D print components	9 days	Sun 2/10/19	Wed 2/20/19								
Program microcomputers for prototype	13 days		Wed 2/20/19	-							
Assemble prototype	11 days	Thu 2/21/19	Thu 3/7/19				Ĭ				
Reading review 2	2 days	Thu 2/28/19	Fri 3/1/19								
Advisor meeting 2	2 days	Thu 2/28/19	Fri 3/1/19								
Complete prototype build	33 days		Wed 4/10/19								
Test and modify	27 days		Sun 3/31/19								
Create design report	26 days	Wed 3/6/19	Wed 4/10/19					I			
Create Operation manual and connection proposal	26 days	Wed 3/6/19	Wed 4/10/19					I			
create mini poster	5 days	Mon 3/25/19	Fri 3/29/19								
Reading Review 3	2 days	Thu 3/28/19	Fri 3/29/19								
Advisor Meeting 3	2 days	Thu 3/28/19	Fri 3/29/19								
Prototype testing complete	10 days	Thu 3/28/19	Wed 4/10/19								
Create final project poster and presentation	10 days	Thu 3/28/19	Wed 4/10/19								
Edit prototype documentation	10 days	Thu 3/28/19	Wed 4/10/19								1
Edit connection proposal and operation manual	10 days	Thu 3/28/19	Wed 4/10/19								l
Prototype documentation, connection proposal, and operation manual complete	20 days	Tue 4/2/19	Mon 4/29/19							1	
Prepare for final presentation	3 days	Tue 4/16/19	Thu 4/18/19								
Begin studying for finals	20 days	Tue 4/2/19	Mon 4/29/19								ļ
Engineering Design Day	3 days	Thu 4/25/19	Mon 4/29/19								
Study for finals	3 days	Thu 4/25/19	Mon 4/29/19								
Reading Review 4	2 days	Thu 4/25/19	Fri 4/26/19								
Advising Meeting with Dr. McConomy	1 day	Fri 4/26/19	Fri 4/26/19								
Finals Week	6 days	Mon 4/29/1	Sat 5/4/19								
Graduation	1 day	Sat 5/4/19	Sat 5/4/19	1							

💮 💮 FAMU-FSU Engineering